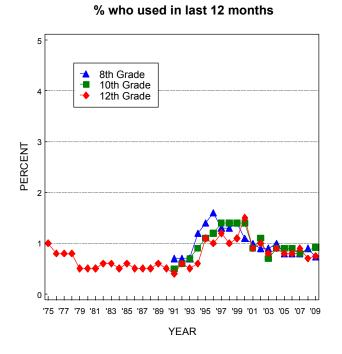
## **FIGURE 9** Heroin: Trends in Annual Use, Risk, Disapproval, and Availability

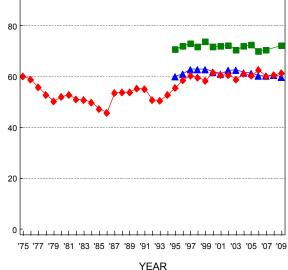
Grades 8, 10,\* 12

PERCENT



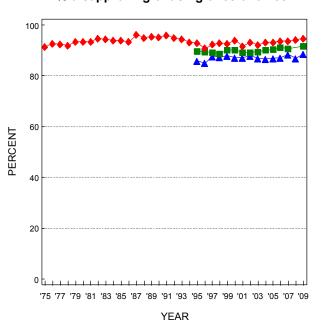
Use

% seeing "great risk" in using once or twice 100 80

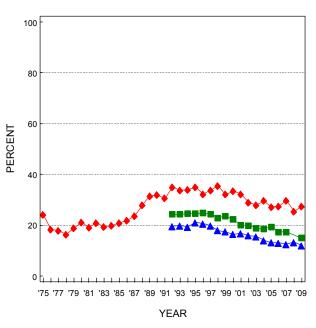


Risk\*\*

**Disapproval\*\*** 



Availability % saying "fairly easy" or "very easy" to get



Source. The Monitoring the Future study, the University of Michigan.

\*The data for 10th graders in 2008 are omitted. See text for details.

\*\*Prior to 1995, the questions asked about heroin use in general. Since 1995, the questions have asked about heroin use without a needle.

% disapproving of using once or twice